

7676 S. Continental Divide Rd. Littleton, CO 80127

303-979-1876 info@kcranch.org ken-carylranch.org

Community Recycling Survey Analysis

Community Recycling Survey Analysis

Overview/Goals

The Master Association Board voted at its October 2023 meeting to switch to bi-weekly (every other week) recycling. Three out of the five board members voted to transition to a bi-weekly schedule for an approximate savings of \$89k/year. On May 1, 2024, Ken-Caryl Ranch officially adopted a bi-weekly recycling schedule. In May 2024, The Ken-Caryl Ranch Master Association conducted a community survey to gather feedback on the new schedule, how it's working for residents and other input on recycling services moving forward. The survey opened on June 25 at 9 a.m. and ran for approximately three weeks, closing on July 19 at 5 p.m.

A total of 1,458 residents participated in the survey.

Survey Method and Promotions

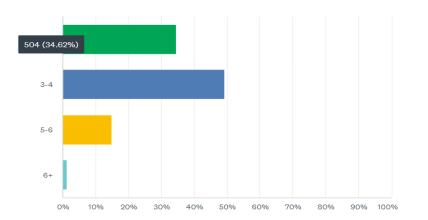
The community survey was designed and implemented using Survey Monkey and consisted of 4 questions, which included multiple choice and open-ended questions where resident respondents were able to submit written comments to provide additional feedback.

The survey ran for approximately three weeks. The survey was promoted across Ken-Caryl's communications channels, including in the June 24, July 1, July 8 and July 15, 2024, issues of the e-News, the July 3 and July 17, 2024, editions of *Life at Ken-Caryl* and on Ken-Caryl's Facebook page on June 25, July 9, July 16 and July 19, 2024. The survey was also added to both Ken-Caryl Ranch marquees, located at the main entrances of The Plains and The Valley and posted to the Ken-Caryl Ranch website with a direct link to the survey on the top bar of the website's homepage for easy and convenient access.

Reception / Questions

Question 1: How many people live in your household?

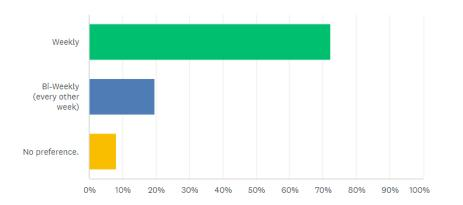
A total of 1,456 out of 1,458 residents responded to this question, with just two abstaining. The majority of respondents, 716, or 49.18%, indicated they live in a 3–4-person household.



ANSWER CHOICES	RESPONSES	•
▼ 1-2	34.62%	504
▼ 3-4	49.18%	716
▼ 5-6	14.84%	216
▼ 6+	1.37%	20
TOTAL		1,456

Question 2: Would you prefer recycling collection to be:

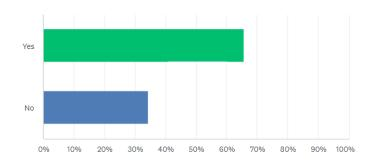
A total of 1,455 out of 1,458 participants answered this question, with three abstaining. An overwhelming majority of respondents indicated a preference for weekly recycling collection services, at a whopping 72.30%. Less than 20% of survey participants, at 19.66% indicated that they were in favor of bi-weekly (every other week) recycling collection services, and only 8.04% of respondents indicated that they had no preference.



ANSWER CHOICES	•	RESPONSES	•
- Weekly		72.30%	1,052
 Bi-Weekly (every other week) 		19.66%	286
 No preference. 		8.04%	117
TOTAL			1,455

Questions 3: Would you support a dues increase (approximately \$2 a month) to subsidize weekly community recycling?

A total of 1,451 out of 1,458 participants responded to this question. Seven respondents skipped this question. The majority of respondents, at 65.61%, indicated that they would support a dues increase to return to weekly recycling collection services. A total of 34.39% of respondents were not supportive of a dues increase to subsidize weekly recycling services.



ANSWER CHOICES	 RESPONSES 	-
✓ Yes	65.61%	952
▼ No	34.39%	499
TOTAL		1,451

*A total of 658 out of 1,458, or 45%, of respondents provided written comment. See Community Recycling Survey Addendum #1 for individual responses pertaining to Recycling when available.

Analysis / Variants

Of the 1,458 survey participants, the majority at 72.30% were in support of returning to a weekly recycling collection services schedule. However, while 65.61% of respondents were in favor of a dues increase to support weekly recycling collection services, 34.39% were not, indicating that while many residents like having recycling collected each week, they were not supportive of raising dues to subsidize the cost of bringing back weekly collection services.